





"When it comes to create urban furniture, I do not only perceive the functional side but also as an element capable of affecting(touching) the emotional of the users.

For that purpose, according to the realizations, I understood how much the symbols bound(connected) to the nature allowed to build a long-lasting(sustainable) harmony between the inhabitant and his environment Material(Equipment).

The candelabra becomes the tree among which fallen fruits, borders, are going to germinate, sheets (leaves) bend to become baskets of cleanliness and the rooted bench spreads (displays) its nervures...

The vegetable kingdom offers me an infinity of compositions, for which the use of the cast iron and the bronze, anchored in our history(story),

PEDESTRIAN ATMOSPHERE

FLORE PM

Single-block candelabra, made of cast iron.
Single-block bracket, made of cast aluminium.
Available with 1 top posted light
or from 1 to 3 side lights on bracket.
Lighting fixture height: 3,60 m.

Bracket outreach: 0,70 m.

FLORE ARC PM

Candelabra made of one cast iron bollard base and one curved steel column.

Lighting fixture height: 4.30 m, 4.70 m et 5.10 m.

Option: special flange plate tilted 5°.

assure(insure) the sustainability of lines and the forms and give a soul to the material(subject). The outcome of this new baptized range Lines Flora is the Sheet(Leaf) of water, the fountain to be drunk, confined of bronze the day and of light the night, which returns the inhabitants towards the water. "

Françoise Persouyre



FLORE PM
Lighting:
Elyxe
Height:
3,60 m.

Buzz

4 m.

Height:



FLORE ARC PM

Lighting:

Zelda

5 m.

Height:

FLORE PM Lighting: Palma Height: 3,60 m.

FLORE LIGHTING

design : Françoise Persouyre

ROAD ATMOSPHERE

Candelabra made of one cast iron bollard base and one steel column with bracket: Model GM I & GM D.

FLORE ARC MM

Lighting fixture height: 8,10 m. Bracket outreach: 1,20 m.

Option: Available side version Ø 60 mm with length 100 mm / Lighting point

height 7m, with top tip.

FLORE GM I and FLORE GM D

Single-block round-conical steel bracket, tilted 5°.

1 light configuration.

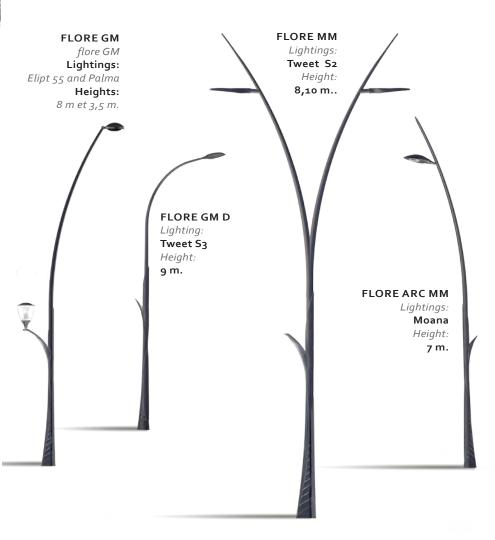
Lighting fixture height: 8 m, 9 m (GM I) and 8 m, 9,40 m (GM D).

Bracket outreach:

GM I: 3.70m (for 8m height) and 4.30m (for 9m height).
GM D: 2.50m (for 8m height) and 2.60m (for 9.40m height).

Options : Pedestrian lighting bracket:

Surrounding sound system location possible in the bollard.

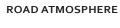






FLORE LIGHTING

design : Françoise Persouyre



Candelabra made of one cast iron bollard base and one steel column. Single-block round-conical steel bracket. 1 or 2 lights configuration.

FLORE MM ARCOS GA 13

Lighting fixture height: 6.3m, 7.3m and 8.3m.

Bracket outreach: 0.7 and 1m.

FLORE MM CS/CL

Lighting fixture height: 6.3m et 7.3m.

Bracket outreach: 1m.

Options: Available side version Ø 60 mm with length 100 mm / Lighting point

height +o.1m (Ref. FLORE MM CL).

FLORE GM CS/CL

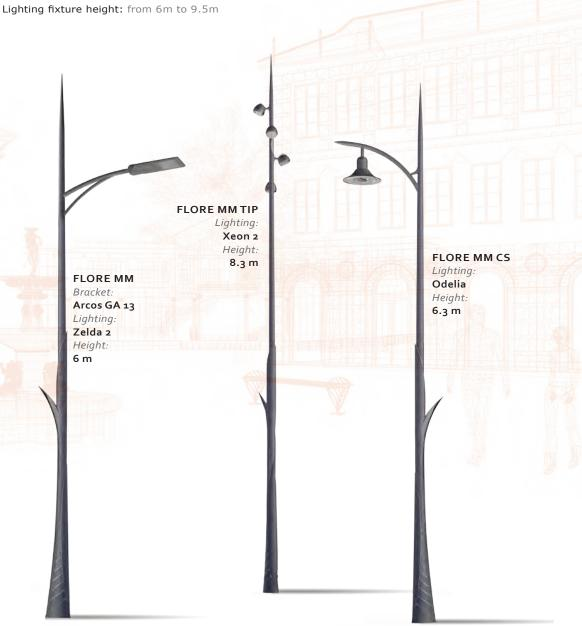
Lighting fixture height: $8.2\ \text{m}.$

Bracket outreach: 1.2 m.

Options : Available side version \varnothing 60 mm with length 100 mm (Ref. FLORE GM CL). Surrounding sound system location possible in the bollard (Height 2.45m).

Bracket could be used as Kakemono support (to be defined prior to order).







RE URBAN FURNITURE

BENCH AND CHAIR VA

Cast iron feet metallized and painted, varnished and certified wooden seat.

Height: 865 mm. Width: 610 mm. Bench VA Length: 1810 mm. Chair VA

Length: 750 mm.



Cast iron feet metallized and painted, varnished and certified wooden seat. Height: 865 mm. Width: 610 mm. Bench VN

Length: 1810 mm. Chair VN Length: 750 mm.



Cast iron feet metallized and painted, varnished and certified wooden seat.

Height: 560 mm. Width: 525 mm. Length: 2000 mm.



BACKLESS CURVED BENCH

Cast iron feet metallized and painted seat, varnished and certified wooden seat.

Height: 560 mm. Width: 525 mm. Length: 2050 mm. Radius: 3000 mm.

CYCLE STAND

Cast iron metallized and painted Height: 800 mm. Largeur: 450 mm.

WASTE BIN

Capacity 35 liters Metallized and painted cast iron body. Painted aluminium cover on hinge. Stainless steel lock closure.

Galvanized steel bin. Option: Stainless steel bin.

Height: 1080 mm. Width: 400 mm. Length: 450 mm.











FLORE URBAN FURNITURE

design : Françoise Persouyre



LIGHTING BOLLARD

Lighting bollard made of metallized and painted cast iron. LED source as standard version. Led coulour temperature: 4100K. Height: 866 mm. Diameter: 210mm.

ASHTRAY

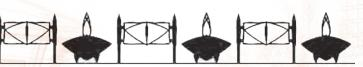
Capacity 1 liter

Painted cast iron. With stainless steel grid and ash reservoir. Height: 860 mm. Diameter: 210 mm.



BARRIER FIX OR REMOVABLE

Metallized and painted cast iron.
Possible assembly with component BF1, BF2, BF3.
Height: 1005 mm.
Diameter: 1160 mm.



FIX BOLLARD

Painted cast iron. Height: 225 mm. Length: 490 mm. Width: 360 mm.



POST VERSION FIX OR FUSE-REMOVABLE

Painted cast iron. Height : 1000 mm. Width : 95 mm.



Capacity 150 liters, water reserve.



Made of metallized and painted cast iron.
Galvanized and painted bin.
Option: stainless steel bin
and tree stake.
Height: 570 mm.
Length: 1080 mm.
Width: 1040 mm.





FLORE URBAN FURNITURE design: Françoise Persouyre

WATER FOUNTAIN

"Sculptural fountain" picturing the air and veined architecture of a giant leaf.

height: 2460 mm diameter: 1250 mm

Metallized and painted finishing or Bronze are available.

FLORE PM fountain

2 leafs & 1 basin. 1 faucet push-button.



3 faucet push-buttons. Option: LED lighting.



Metallized and painted finishing or Bronze are available.

FLORE PM fountain

height: 2460 mm diameter: 1250 mm

3 leafs (without basin) with 3 water jets (peripherical or grid incorporated)

and hydraulic equipment.



3 leafs & 6 water fall basins with peripherical water jets and hydraulic equipment. Basin feeding: via internal water circuit.

Options: Side grids: outside diameter 4200 mm internal diameter 3200 mm 3 floodlights and Led lighting (inner lighting column) water equipment: installation data sheet on request.











LED Leuchten

Moderne Stadtmöbel

Abfalleimer

Licht Poller

BAUMGITTER

feststehende Poller

Klassiche Gusseisen

Lichtsäulen

MODERNE GUSSEISEN

Trinkwasserhrunnen

Abwehrpoller

LEITUNGSMASTEN

Sitzgelegenheiten

STRAßENBAHN

Moderne LED-Leuchten

Zeitlose LED-Leuchten

Zeitlose Brunnen

Zeitlose Stadtmöbel

GHM Eclatec GmbH

Lebacher straße 4 - 66113 Saarbrücken
Telefon Nr.0781/9321800 - Telefax Nr 0781/9321801
Email: info@ghm-eclatec.de - Seite: www.ghm-eclatec.de

Bankverbindung

Commerzbank Saarbrücken –Konto Nr 530018100; BLZ 590 400 00 IBAN DE79 5904 0000 0530 0181 00 – BIC COBADEFFXXX HRB 102805 – Ust-IDNr DE303737390